RK-3U-02 Series Quick Installation Guide

Version 1.0, March 2022

Technical Support Contact Information www.moxa.com/support



© 2022 Moxa Inc. All rights reserved.

P/N: 180204000030

Overview

The RK-3U-02 Series rackmount kit is compatible with the MDS-G4000 Series and MDS-G4000-4XGS Series.

The RK-3U-02 Series is shipped with the following items. If any of these items are missing or damaged, please contact your customer service representative for assistance.

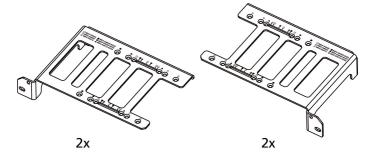
Package Checklist

- RK-3U-02 rack-mounting kit x 1 (Screw size: A: M5x10 mm, B: M4x8 mm, C: M4x12 mm)
- Quick installation guide (printed)
- Substance Disclosure Table
- Product Certificate of Quality Inspection (Simplified Chinese)
- Product Notices (Simplified Chinese)
- Warranty card

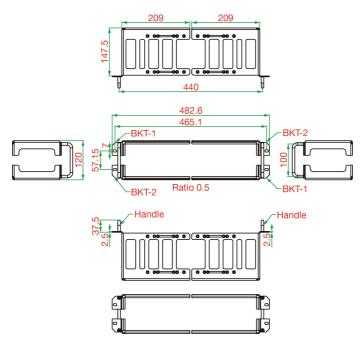








Dimensions

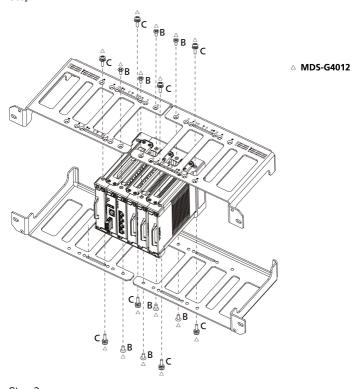


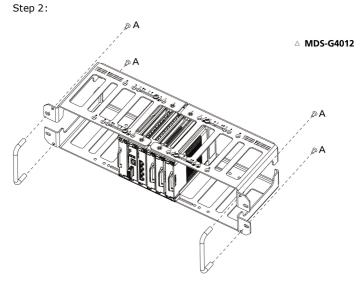
Instructions

Please install your device on the rackmount kit by following the steps listed below for each MDS Series. If applicable, before you install the rackmount kit, please remove the DIN-rail kit first.

MDS-G4012

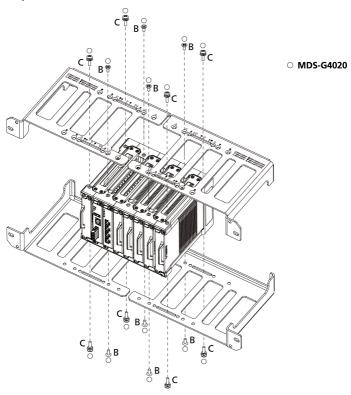
Step 1:



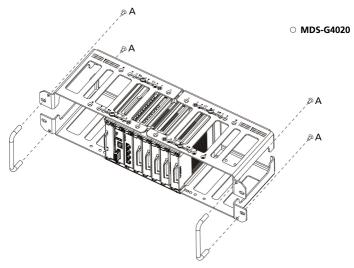


MDS-G4020

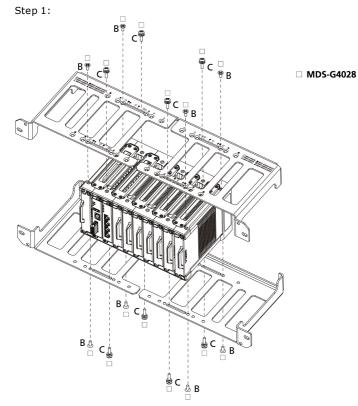
Step 1:



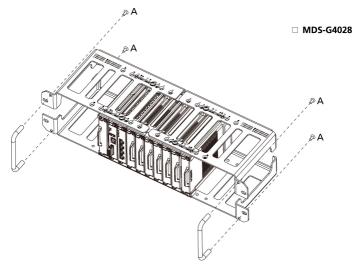
Step 2:



MDS-G4028

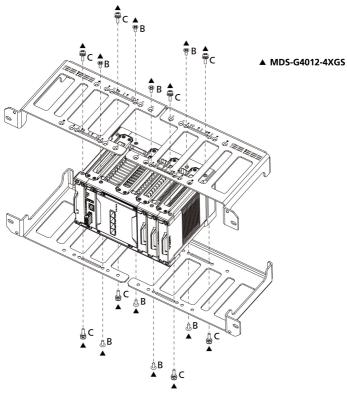


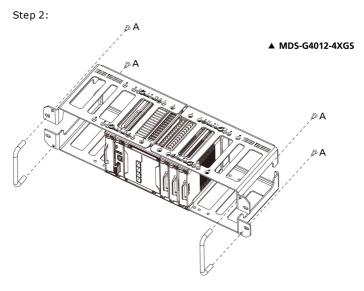
Step 2:



MDS-G4012-4XGS

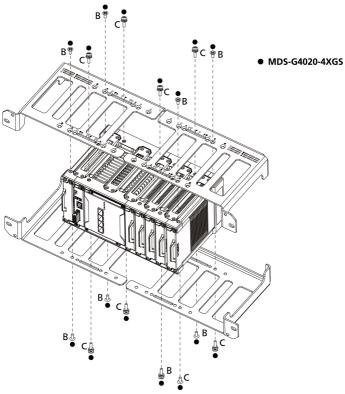
Step 1:

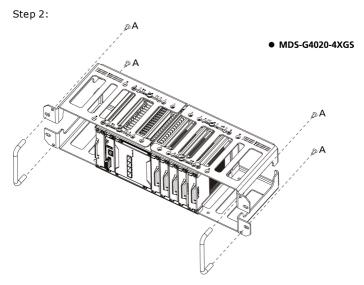




MDS-G4020-4XGS

Step 1:





MDS-G4028-4XGS



